


## Gathering of Delegates 3<sup>rd</sup> October 2015



#### **February to June**

Questionnaires, Large Gatherings, Focus Groups, Informal Listening

Recap
of the
process
to date

#### July to mid September

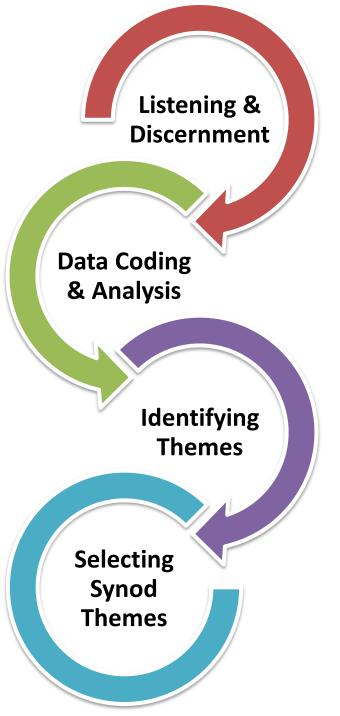
Data coding, analysis and collation


Mid to end September

Identification of long list of Synod themes

3<sup>rd</sup> October (today!)

Selection of themes to go forward to the Synod






#### Review of the Synod Listening & Discernment Process

- Data Coding and Analysis
- Identification of Synod Themes

### Synod Listening & Discernment Process Who participated?



- All 60 parishes
- <u>25 other groups</u> including, primary, secondary and third level education, traveller community, healthcare, Polish community, Irish speaking community, Fair Trade, People with Disabilities, social workers, Lourdes groups, Muintearas and several faith related and religious groups

>4,000 filled in questionnaires

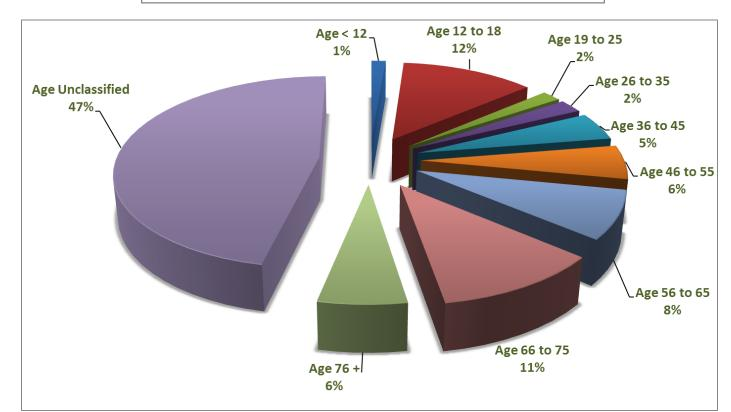


>1,500 participated in large gatherings and small group discussions

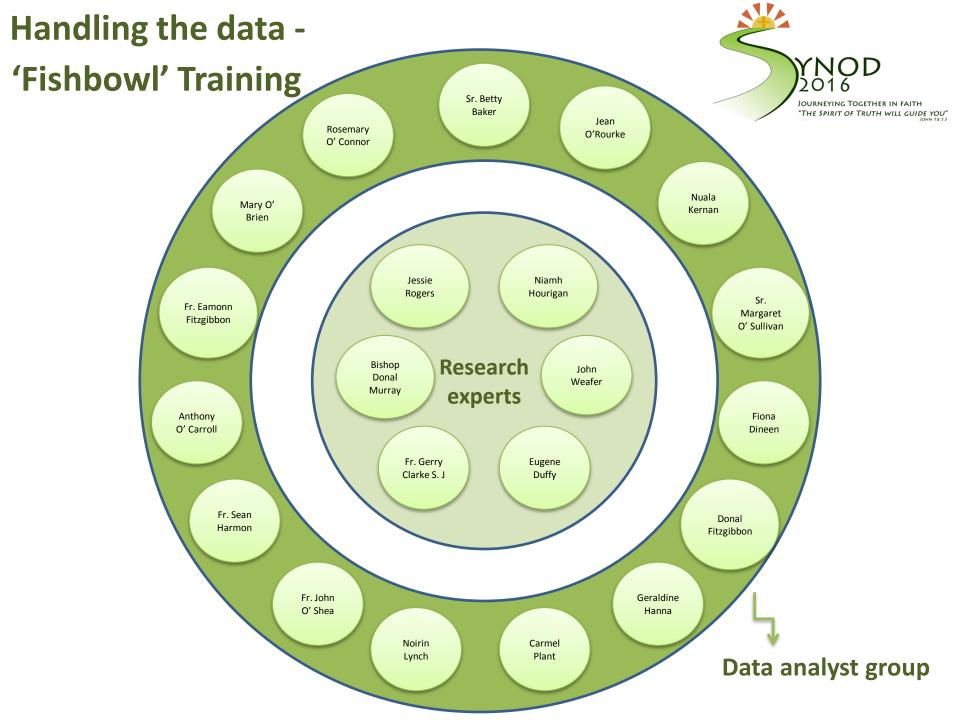


# Unclassified 46% Female 35%

**Gender profile** 




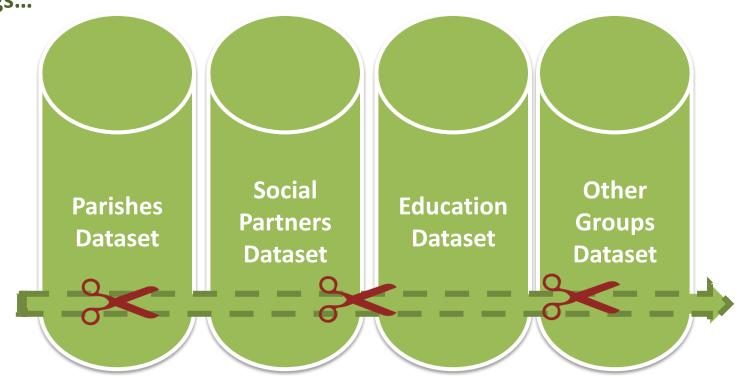
Age profile



#### **Data sampling**

Questionnaires, large assembly reports, small group reports etc. were grouped into datasets by parish and other groupings...

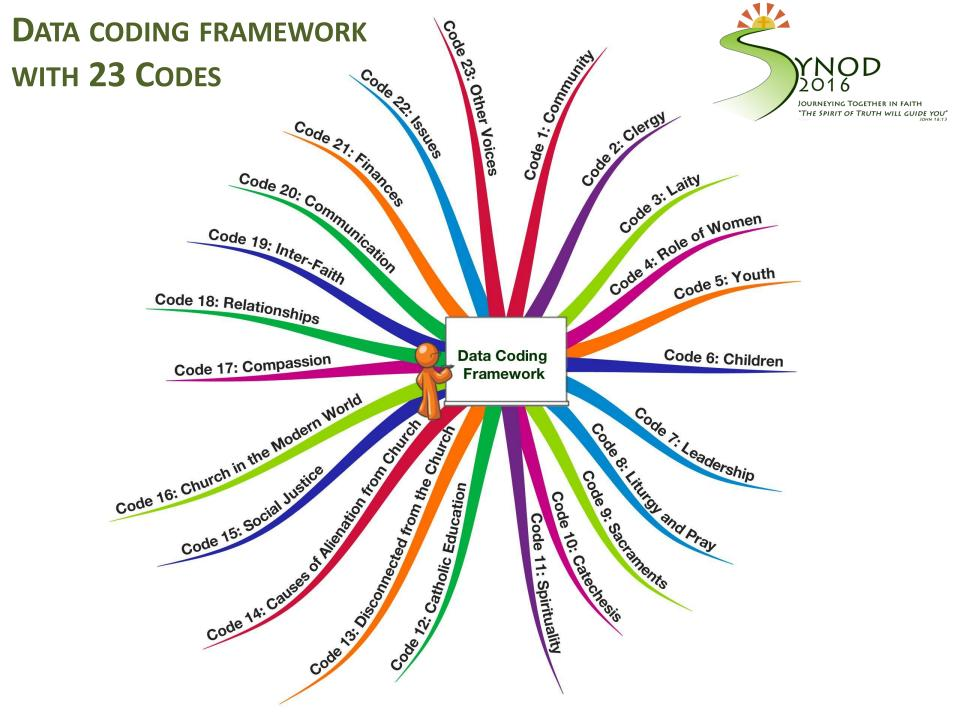


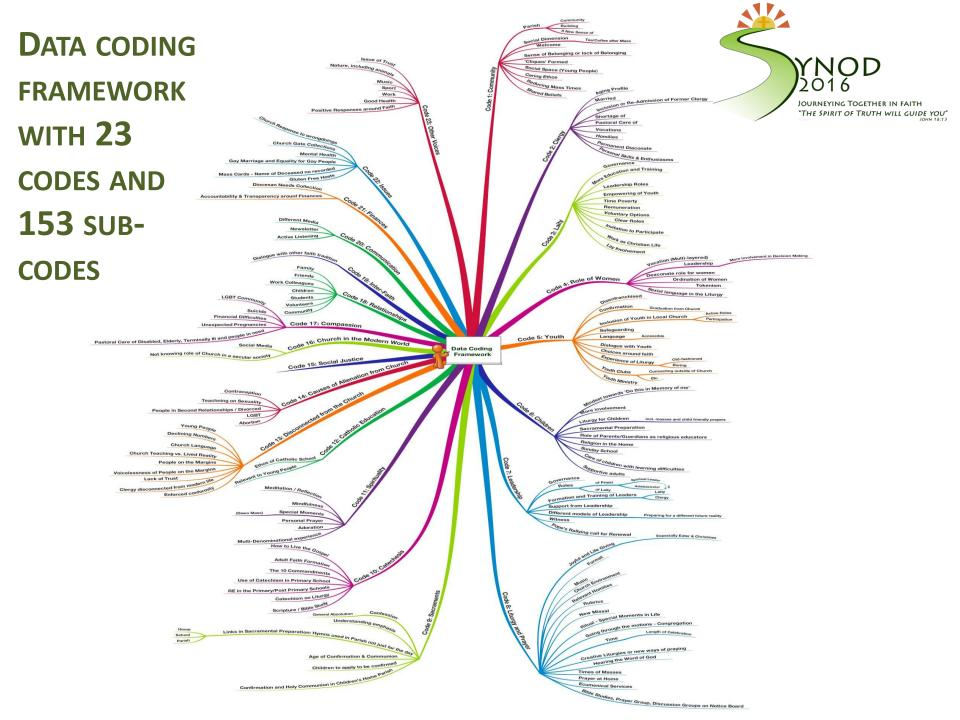


The data analyst group, working in pairs, took a 'cross slice' sample of data from across all datasets to determine a

#### DATA CODING FRAMEWORK


to organise the data...






#### A DATA CODING WORKBOOK

was developed and used by the data analyst team to code the data and extract key quotations (qualitative data) over the summer period ...



Journeying Together in faith
"The Spirit of Truth will guide you"

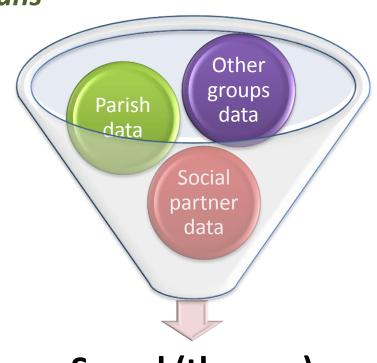
#### Moving from 'codes' to 'themes'



A **CODE** is used to label and organise data


A <u>THEME</u> presents a phrase or sentence that identifies what the data means

This involved an analysis and sieving of the coded data to arrive at a set of themes



Synod (themes)

#### **Collation of Data**



- 1) All data sets were collated and analysed
- 2) A ranked list of codes and sub-codes was produced
- 3) The qualitative and quantitative data was reviewed from which the list of themes emerged

